TOTAL WORKFORCE INDEX TM





40th

Total Workforce Index™ Global Ranking

25th Total W

Total Workforce Index™ Regional Ranking

35th

Remote Readiness Ranking

16%

Informal Workforce as a percentage of total workforce

Remote work suitability: 19.29% UN e-participation level: 70.24%

Individuals using internet: **80.70%** Households w/ computer: **80.53%**

Regulation

Maturity



Total Workforce: 2.73 million

Breakdown by Generation



Baby Boomers (born between 1945 and 1964): 24%

Generation X (born between 1965 and 1979): 22%

Generation Y (born between 1980 and 1999): 28%

Others (under breakdown by generation): 26%

English Proficiency

26%

Estimated percentage of workforce with working English proficiency

% Highly Skilled

33.50%

Estimated percentage of workforce that is white collar

Net Secondary Education

84.76%

Secondary school aged children enrolled in school

Reported Literacy Rate

99.6%

Gender Gap

77

Ranking from 1 to 144 of countries based on gender disparity in each country

Ratio of R&D workers to every 1000 in workforce

6.87

This market profile is intended to provide an overview of general business information relative to employment conditions and considerations. Consult with legal counsel to ensure compliance with all applicable laws. The primary data sources are based on December 2016 statistics from the Ministries of Labour, the Central Intelligence Agency (U.S.), World Data Bank, Trading Economics, and internal data collected as part of ManpowerGroup global reporting efforts. Other sources include the World Economic Forum's Gender Gap Report 2016 & Global Competitiveness Report 2016-2017, the United Nations' World Population Prospects, and Arton Capital's Passport Index & Welcoming Countries Rank.



TOTAL WORKFORCE INDEX TM



SLOVAKIA



Subcontract Allowed

yes

Whether subcontracting is legal in country

Maximum Contract Duration

24

Maximum tenure for single term contract

Visa Free Score Passport Index

131

Number of countries this country's visa provides access to without additional visa

Global Country Welcoming Rank

40

Ranking of countries based on openiness of its visa policies where 1 is most open

1 year tenure

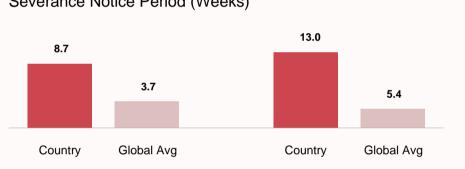
Ease of Doing Business

45

Reported ranking of business conditions based on economics and regulation where 1 is easiest

5 year tenure

Severance Notice Period (Weeks)





Cost of Business Start-up Procedures

1% million

of Gross National Income per capita

Is equal pay for equal work mandated?

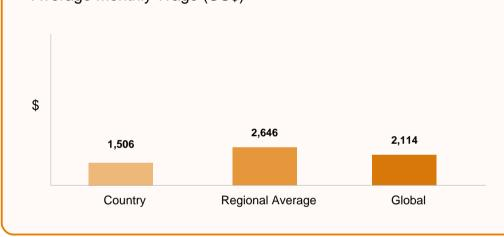
Gender Parity

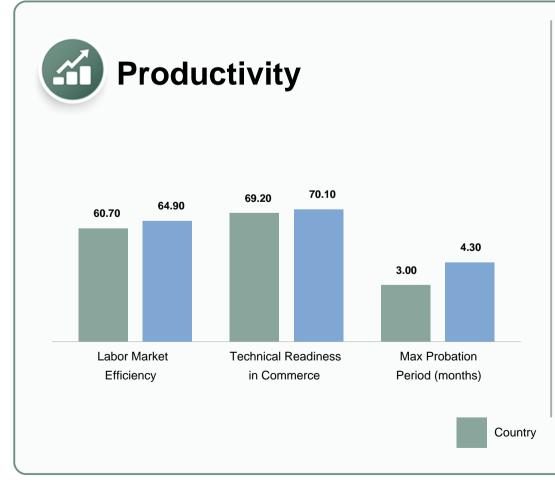
Yes

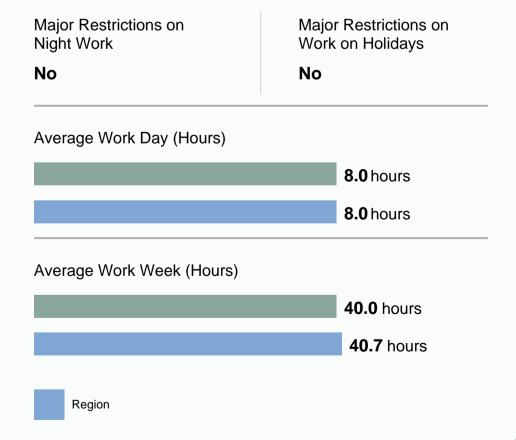


In alignment of Permanent and Contingent Workers

Average Monthly Wage (US\$)







This market profile is intended to provide an overview of general business information relative to employment conditions and considerations. Consult with legal counsel to ensure compliance with all applicable laws. The primary data sources are based on December 2016 statistics from the Ministries of Labour, the Central Intelligence Agency (U.S.), World Data Bank, Trading Economics, and internal data collected as part of ManpowerGroup global reporting efforts. Other sources include the World Economic Forum's Gender Gap Report 2016 & Global Competitiveness Report 2016-2017, the United Nations' World Population Prospects, and Arton Capital's Passport Index & Welcoming Countries Rank.

